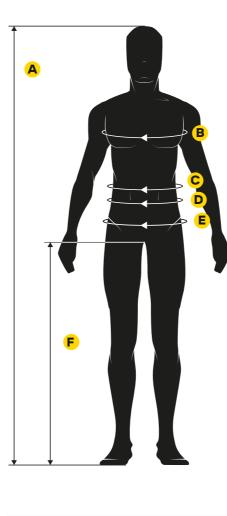


Measure right - for a good fit.

Carefully follow our measuring tips below to make sure you get the right size. Snickers Workwear keeps all standard sizes in stock for speedy deliveries (see specific garment for the standard size range). We also offer special sizes – delivery may take a little longer, but it's well worth it. Outside sizes are available to order with 50% extra surcharge.



B. Chest.

C. Waist.

For Trousers. trousers.

E. Seat.

F. Inside leg.

Important measurement tips.

- 1. Get help from someone to take your measurements.
- **2.** Take measurements dressed in body-tight underwear.
- **3**. Measure tight against/around your body, but without the
- measuring tape being pulled so hard that it "cuts" in. 4. When measuring the inside leg, make sure the measuring tape is firmly extended.

A. Body length.

Top of the head to the sole of the foot.

Chest width, horizontally at the widest place.

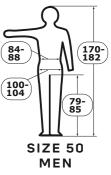
For One-Piece Trousers, Overalls and Jackets. Waist width horizontally at navel height.

D. Lower waist.

Lower waist width at the place you wear your

Seat width, horizontally at the widest place.

Crotch to the sole of the foot. Extremely important measurement to ensure the kneepads end up in the right position.



Every CE-marked garment has to have a label with a pictogram that shows the size and the body measurements of the person that the garment is intended for. This means that you always can check inside the garment to see the size.

Getting the right size.

1. Choose the right size chart below:

- **3XXX** for 3-series trousers
- 6XXX for 6-series trousers
- 2. Look for your body measurements in the chart and choose the corresponding size.
- 3. To ensure an optimal fit try them on for real!

All measurements are body measurements.

MEN'S TROUSERS (Product numbers 3XXX) СМ 76 80 84 88 92 96 100 104 112 120 144 C Your Waist 128 136 INCH* (30") (31") (33") (35") (36") (38") (39") (41") (44") (47") (50") (54") 85 89 93 97 101 105 109 117 125 133 141 СМ 81 149 D Your Lower waist (32") (33") (35") (37") (38") (40") (41") (43") (46") (49") (52") (56") (59") (62") INCH E Your Seat СМ 92 96 100 104 108 112 116 120 128 136 144 152 160 168 (36") (38") (39") (41") (44") (46") (47") (50") (54") (57") (60") (63") (66") INCH **YOUR SIZE** F Your Inside leg СМ INCH* 70 (28'') 180 208 212 216 220 224 228 232 Extra Short 184 188 192 196 200 204 80 96 116 120 124 128 132 76 (30") 84 88 92 100 104 108 112 Short 82 (32") 42 44 52 54 60 62 64 46 48 50 56 58 66 68 Regular 88 (35") 142 144 146 148 150 152 154 156 158 160 162 164 168 166 Long 242 244 246 248 250 252 254 256 258 260 Extra Long 94 (37") 262 264

* Closest corresponding jeans size. Sizes within the blue frame are Standard Stock Items which are available for most of our Trousers - see specific garment for current size range. SHORTS are available in Regular length. PIRATES are available in Short and Regular lengths. Please note that the measurements given in the chart above do not mirror the measurements in the label. They are designed to indicate your body measurements when choosing this style of trouser as the 3-series offer a more generous fit.

MEN'S TROUSERS (Product numbers 6XXX)

С	Your Waist		СМ	76	80	84	88	92	96	100	104	112	120	128	136	144	152
			INCH*	(30")	(31")	(33")	(35")	(36")	(38")	(39")	(41")	(44")	(47")	(50")	(54")	(57'')	(60")
D	Your Lower waist		СМ	81	85	89	93	97	101	105	109	117	125	133	141	149	157
			INCH	(32")	(33")	(35")	(37")	(38")	(40")	(41")	(43")	(46")	(49")	(52")	(56")	(59")	(62")
E	Your Seat		СМ	92	96	100	104	108	112	116	120	128	136	144	152	160	168
			INCH	(36")	(38")	(39")	(41")	(43")	(44")	(46")	(47")	(50")	(54")	(57'')	(60")	(63'')	(66")
F	Your Inside leg	INCH*							YOUR	SIZE							
	Extra Short	70	(28'')	188	192	196	200	204	208	212	216	220	224	228	232	536	540
	Short	76	(30'')	88	92	96	100	104	108	112	116	120	124	128	132	636	640
	Regular	82	(32'')	44	46	48	50	52	54	56	58	60	62	64	66	68	70
	Long	88	(35")	144	146	148	150	152	154	156	158	160	162	164	166	168	170
	Extra Long	94	(37")	244	246	248	250	252	254	256	258	260	262	264	266	268	270

* Closest corresponding jeans size. Sizes within the blue frame are Standard Stock Items which are available for most of our Trousers - see specific garment for current size range. SHORTS are available in Regular length. PIRATES are available in Short and Regular lengths.

MEN'S ONE-PIECE TROUSERS

IMPORTANT: It is important that you take into consideration your full waist measurement (C) when choosing the size of one-piece trousers. You may need a bigger size in one-piece trousers compared to on-the-waist trousers to make sure there is enough space for your stomach.

С	Your waist		СМ	72	76	80	84	88	92	96	100	104	112	120	128	136	144
			INCH	(28'')	(30")	(31")	(33")	(35")	(36")	(38")	(39")	(41'')	(44")	(47")	(50")	(54")	(57")
A	Your body length	СМ	INCH							YOUR	SIZE						
	Extra Short	146—158	(5')	180	184	188	192	196	200	204	208	212	216	220	224	228	232
	Short	158—170	(5'4'')	80	84	88	92	96	100	104	108	112	116	120	124	128	132
	Regular	170-182	(5'8'')	42	44	46	48	50	52	54	56	58	60	62	64	66	68
	Long	182—194	(6'2")	142	144	146	148	150	152	154	156	158	160	162	164	166	168
	Extra Long	194—206	(6'6")	242	244	246	248	250	252	254	256	258	260	262	264	266	268

Sizes within the blue frame are Standard Stock Items.

All measurements are body measurements.

MEN'S BOTTOMS (Underwear, Rain Wear)

С	Your waist		СМ	72	80	88	96	104	120	136	152			
			INCH	(28")	(31'')	(35'')	(38'')	(41'')	(47'')	(54'')	(60")			
D	Your Lower waist		СМ	77	85	93	101	109	125	141	157			
		INCH	(30")	(33")	(37")	(40")	(43")	(49'')	(56")	(62")				
E	Your inside leg	СМ	INCH	YOUR SIZE										
	Regular	82	(32")	XS	s	м	L	XL	XXL	XXXL	XXXXL			
	Corresponding sizes			40/42	44/46	48/50	52/54	56/58	60/62	64/66	68/70			

MEN'S JACKETS, TOPWEAR & OVERALLS

В	Your chest		СМ	84	92	100	108	116	132	148	164	
			INCH	(33")	(36'')	(39")	(43'')	(46'')	(52")	(58'')	(65")	
С	Your waist		СМ	72	80	88	96	104	120	136	152	
			INCH	(28'')	(31'')	(35")	(38'')	(41'')	(47'')	(54'')	(60")	
A	A Your body length CM INCH YOUR SIZE											
	Short	158—170	(5'4'')	XS-Short	S-Short	M-Short	L-Short	XL-Short	XXL-Short	XXXL-S	XXXXL - S	
	Regular	170–182	(5'8")	XS	s	М	L	XL	XXL	XXXL	XXXXL*	
	Long	182—194	(6'2")	XS-Long	S-Long	M-Long*	L-Long*	XL-Long*	XXL-Long*	XXXL-L	XXXXL - L	
	Corresponding sizes, Regula	ar		40/42	44/46	48/50	52/54	56/58	60/62	64/66	68/70	

Please note! TOPWEAR, FLEECE and VESTS are available in Regular length. * Sizes XXXXL, M-Long to XXL-Long are available as standard stock items for PROTEC WORK

When comparing sizes, note that some classic models have a more generous fit: 1512, 2504, 2800, 2801, 2810, 2812 and 2813.

	JUNIOR												
Α	SIZE/BODY LENGTH	98	104	110	116	122	128	134	140	146	152	158	164
	AGE	2–3	3-4	4-5	5-6	6-7	7-8	8-9	9–10	10–11	11–12	12–13	13–14
В	Your Chest	54	56	58	60	63	66	69	72	75	78	81	84
С	Your Waist	52	53	54	55	57	59	61	63	65	67	69	71
D	Your Seat	57	59	61	63	66	69	72	75	78	81	84	87
E	Your Inside Leg	41	44,5	48	51,5	55	58,5	62	65,5	69	72	75	78

Please note! JACKETS and TOPWEAR are in double sizes, i.e. 98/104, 110/116 etc.

Headwear				
YOUR SIZE		s	м	L
Your Head circumference in cm measured at widest point	СМ	56-58	58—60	60–62

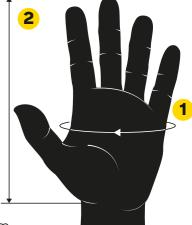
	Gloves Always choose gloves with the right	finger len	gth. Try	them or	n to find	the
	YOUR SIZE		7	8	9	
1	Hand circumference	мм	178	203	229	2
2	Hand length	мм	171	182	192	2
	Minimum length of glove*	мм	230	240	250	2

* If the glove is made for a specific application, it is possible to depart from the requirements of minimum glove length if it is stated in the user guide.

Get the right size. Use our size generator at snickersworkwear.com



215 60 270



Ensure you get optimally fitting garments

- Try them on for real!

A. Body length.

Top of the head to the sole of the foot.

B. Chest.

Chest width, horizontally at the widest place.

C. Waist.

For One-Piece Trousers, Overalls and Jackets. Waist width horizontally at navel height.

D. Lower waist.

For Trousers. Lower waist width at the place you wear your trousers.

E. Seat.

Seat width, horizontally at the widest place.

F. Inside leg.

Crotch to the sole of the foot. Extremely important measurement to ensure the kneepads end up in the right position.

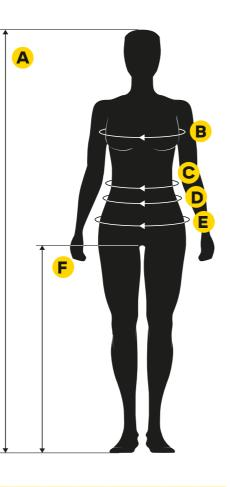
WOMEN'S TROUSERS


С	Your waist		СМ	60	64	68	72	76	80	84	88	96	104	112	120
			INCH	(24'')	(25")	(27")	(28")	(30")	(31")	(33")	(35")	(38")	(41")	(44")	(47")
D	Your Lower waist		СМ	71	75	79	83	87	91	95	99	107	115	123	131
			INCH	(28'')	(30")	(31")	(33")	(34")	(36")	(37")	(39")	(42")	(45")	(48")	(52")
E	Your seat		СМ	84	88	92	96	100	104	108	112	120	128	136	144
			INCH	(33")	(35")	(36")	(38")	(39")	(41")	(43")	(44")	(47")	(50")	(54")	(57")
F	Your inside leg	INCH	YOUR SIZE												
	Extra Short	67	(26")	116	117	118	119	120	121	122	123	124	125	126	127
	Short	73	(29")	16	17	18	19	20	21	22	23	24	25	26	27
	Regular	79	(31")	32	34	36	38	40	42	44	46	48	50	52	54
	Long	85	(33")	64	68	72	76	80	84	88	92	96	100	104	108
	Extra Long	91	(36")	164	168	172	176	180	184	188	192	196	200	204	208
	Bottomwear, Underwear			х	S	5	5	N	1	I	L	х	L	XX	KL

WOMEN'S JACKETS & TOPWEAR

В	Your chest	nest		80	88	96	104	120	136				
			INCH	(31")	(35")	(38")	(41")	(47")	(54")				
С	Your waist	waist		64	72	80	88	104	120				
				(25")	(28")	(31")	(35")	(41")	(47")				
A	Your body LENGTH	СМ	INCH	YOUR SIZE									
	Short	152—164	(5'2'')	XS-Short	S-Short	M-Short	L-Short	XL-Short	XXL-Short				
	Regular	164—176	(5'6'')	xs	s	М	L	XL	XXL				
	Long 176–188		(6')	XS-Long	S-Long	M-Long	L-Long	XL-Long	XXL-Long				
	Corresponding sizes, Regul	lar		32/34	36/38	40/42	44/46	48/50	52/54				

Please note! Topwear and Fleece are available in Regular length.





Workwear that fit the female form.

Our workwear is purposefully built to meet the specific needs of your job. And that's just as true for our women's workwear as for everything else we make. Functionality and durability where you need it, and comfort and fit where you demand it. And that of course also means that our women's workwear is specifically designed for the female anatomy. Trousers that are wider at the hips, and tops that are narrower at the waist, all for an optimal fit and efficient ergonomics.